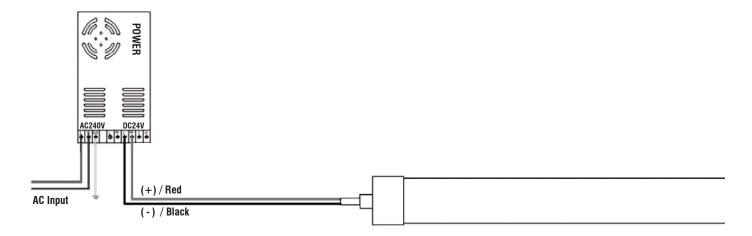
Installation Instruction

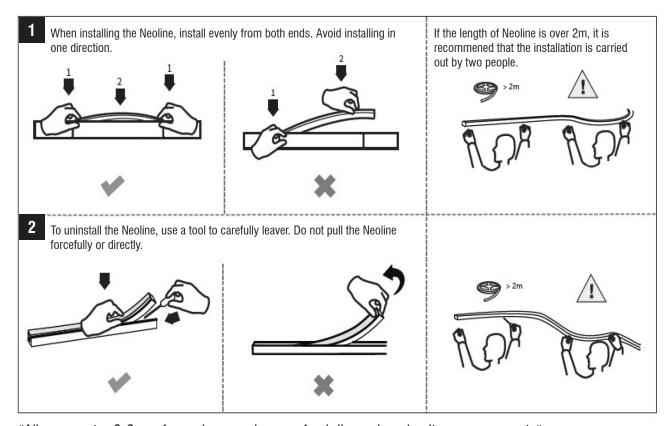
Neoline Slim

NS-10410-67-93010

Wiring Diagram Maximum run length with a power feed from one end is 5m.



Installation



"Allow an extra 6-8mm for end cap and power feed dimensions in site measurements"

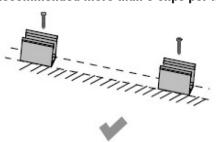
1 of 2 INLITE.com.au

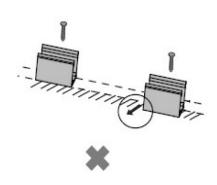
Neoline Slim

NS-10410-67-93010

Clip Installation

1. Use screws to fix the clips in position Recommended more than 3 clips per metre





Options







NEOLINE SLIM ALUMINIUM CHANNEL NEOLINE SLIM FIXING CLIP / NS-10410-FC



DIMENSIONS OF THE END CAP /NS-10410-EC



DIMENSIONS OF THE END CAP WITH HOLE /NS-1040-ECH

Cutting

/ NS-10410-AC

Neoline is made to order - modifications on site will void the Warranty.

Bending

